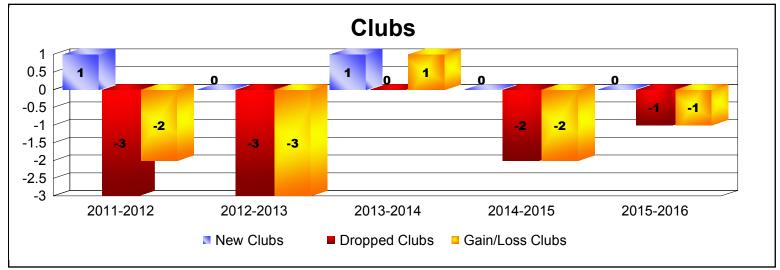
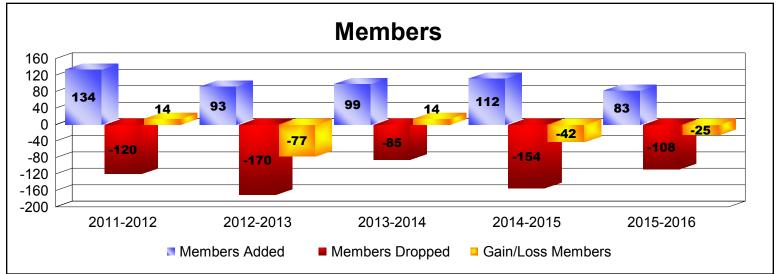
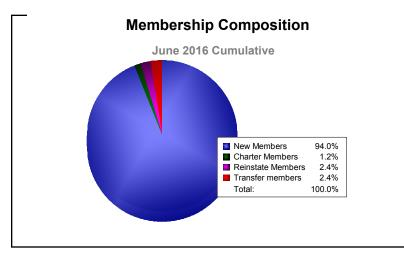
District 8 L

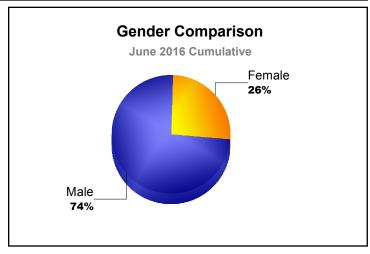
As of June 2016 Cumulative

Year	New Clubs	Dropped Clubs	Gain/ Loss Clubs	New Members	Charter Members	Reinstate Members	Transfer Members	Total Member Added	Total Members Dropped	Gain/ Loss Members
2011-2012	1	-3	-2	71	57	4	2	134	-120	14
2012-2013	0	-3	-3	82	5	1	5	93	-170	-77
2013-2014	1	0	1	66	31	0	2	99	-85	14
2014-2015	0	-2	-2	91	14	2	5	112	-154	-42
2015-2016	0	-1	-1	78	1	2	2	83	-108	-25
Average	0	-2	-1	78	22	2	3	104	-127	-23









MBR0065 Page 1 of 1 9/15/2016 10:45:53AM